CDP SCORE REPORT - WATER SECURITY 2020




Adani Power Ltd

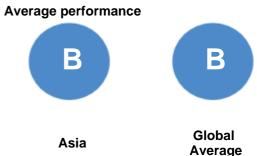
| | | understand their score and indicate which |
|----------------|--------------------------|---|
| | | categories require attention to reach higher |
| Region | Asia | scoring levels. This enables companies to |
| | | progress towards environmental stewardship |
| Country | India | through benchmarking and comparison with |
| , | | peers, in order to continuously improve their water |
| Questionnaire | Electric utilities | governance. Investors will additionally receive a |
| Questionnaire | Electric utilities | copy of the CDP Score Report upon request. For |
| | | further feedback please contact your account |
| Activity Group | Thermal power generation | manager or your key CDP contact. |
| | | |





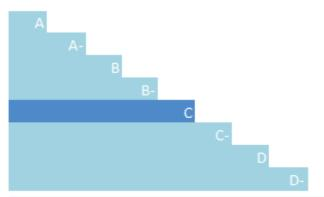


generation



The CDP Score Report allows companies to

UNDERSTANDING YOUR SCORE REPORT



Adani Power Ltd received a C which is in the Awareness band. This is lower than the Asia regional average of B, and lower than the Thermal power generation sector average of B.

Leadership (A/A-): Implementing current best practices Management (B/B-): Taking coordinated action on water issues Awareness (C/C-): Knowledge of impacts on, and of, water issues Disclosure (D/D-): Transparent about water issues

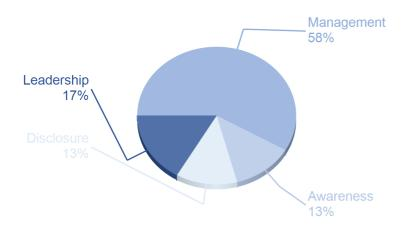
ACTIVITY GROUP PERFORMANCE

Thermal power generation

Your company is amongst 13% of companies that reached Awareness level in your Activity Group

A sample of A-list companies from your Activity Group:

Pinnacle West Capital Corporation



CDP SCORE REPORT - WATER SECURITY 2020



CATEGORY SCORES



If a company scored C or below, they will not have been scored for management or leadership points (the dark blue line represents this). Please download the <u>*CDP Scoring Introduction*</u> for more information.

CATEGORY SCORES BENCHMARKING

Your Score

Activity Group Average

в Water-related risks exposure & responses С С Water-related opportunities n В Water risk assessment С B Water policies С B Water accounting С D Value chain engagement D В Targets and goals С B Integrated Approaches to env challenges С В Governance С B **Business strategy** D **Business impacts** С

Each category score in the bar chart represents the progression within each scoring level. The Context and Verification categories have not been included for category score breakdown as they are not scored at Management and Leadership levels.

Scoring categories are groupings of questions by topic. They are sub-groups of the 2020 questionnaire modules and are consistent across all sectors. Weighting applied to each category varies across sectors to highlight the areas most important to environmental stewardship in specific sectors. To find out more about category weightings for each sector, please download the '<u>CDP Scoring</u> <u>Categories and Weighting</u>' documents.